

Instrumentation Gauge Valves

SGBV / SGBV2 Series



Features

- Stainless Steel construction.
- 1/2 in. and 3/4 in, male to 1/2 in. female end connections.
- 1/2 in. female gauge ports standard.

Specifications

| Maximum Working Pressure Rating | 6000 psig (413 bar) @100°F(38°C) |
|---------------------------------|--|
| Temperature Rating | -65 to 450°F (-54 to 232 °C) with PTFE packing |
| Body Material | 316 Stainless Steel |
| Orifice | 0.125" (3.2mm), 0.250" (6.4mm) |

Testing

- Each Valve is tested with nitrogen at 1000psig(69bar) to maximum allowable leak rate of 0.1 SCCM.
- Hydrostatic shell test is porformed at 1.5 times of the working pressure. (OPTION)

Ordering Information

| Example : | SGBV 1 | - M 2 | 8N 3 | _ | 8 | | - | SS 4 | | |
|--|--|----------|---------|----------------------------|----------|------------------|---|----------------|--------------------------------------|--|
| 1. Valve Series SGBV : Gauge SGRV : Gauge Root Valve | 2. End Connection M : Male Pipe Thread F : Female Pipe Thread | | - | Size read Des (inch) | signatio | on 3/4 | _ | | dy Materia 6 Stainless Ste | |

X SUPERLOKUSA

Screwed NPT

Screwed BSPT

8N

8R

12N

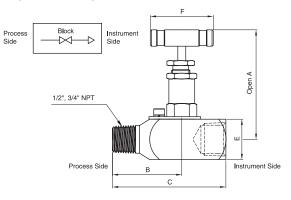
12R

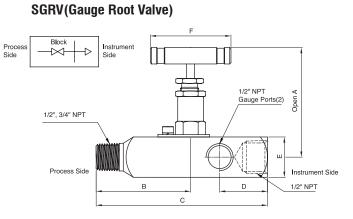
SGBV2 : Gauge 2- Vale

Gauge Valve

Gauge / Root Valve

SGBV(Gauge Valve)

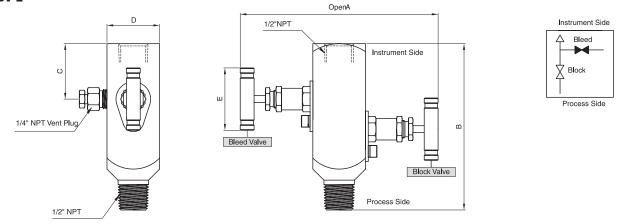




| Part Number | End Cor | End Connections | | Dimensions (mm) | | | | | | |
|---------------|---------------|-----------------|------|-----------------|-------|------|------|------|--|--|
| Part Number | Process | Instrument | Α | В | С | D | E | F | | |
| SGBV-M8N-F8N | 1/2" Male NPT | 1/2" Female NPT | CO 4 | 54.0 | 90.0 | - | 32.0 | 45.0 | | |
| SGBV-M12N-F8N | 3/4" Male NPT | 1/2" Female NPT | 68.4 | 54.0 | | | | | | |
| SGRV-M8N-F8N | 1/2" Male NPT | 1/2" Female NPT | CO 4 | 75.0 | 136.0 | 38.1 | 32.0 | 45.0 | | |
| SGRV-M12N-F8N | 3/4" Male NPT | 1/2" Female NPT | 68.4 | | | | | | | |

Gauge 2-Valve

SGBV 2



| Part Number | Dort Number | End Connections | | Dimensions (mm) | | | | | | |
|-------------|---------------|-----------------|-----------------|-----------------|-----|----|----|----|--|--|
| | Process | Instrument | Α | В | С | D | E | | | |
| | SGBV2-M8N-F8N | 1/2" Male NPT | 1/2" Female NPT | 142 | 120 | 40 | 38 | 45 | | |

• All dimensions in millimeters unless specified as "inch". Dimension are for reference only and are subject to change.

• To order a manifold with optional Grafoil packing, add-G to the manifold ordering number.